Sapphire Series LT Horizontal Bed Head Trunking Unit with Lights - Double Tier



General Specifications

Fully customized to meet your facility's specific needs.

Designed in accordance with NFPA and/or HTM design guides for Bed Head units.

Smooth rounded edges for infection control and durability.

Powder coated access panels and laminate colors for product longevity and to meet your room décor.

Product Applications

- Special Procedure
- LDR Postpartum
- PACU
- Transitional Step-Down
- Patient Rooms
- Emergency Department
- ICU
- NICU
- Radiology

Custom Colors



Wild Cherry



|

Fusion Maple

Antique White

CE₀₁₂₃ **HTM**



Features

- Any NFPA or HTM outlets can be used
- High impact resistant end caps made from injection molded fire retardant ABS plastic
- Removable laminate panels for access to electrical services
- Accommodates most configurations of medical gas outlets, electrical and communication services
- High powered factory installed lights located at the top and bottom of the unit
- Three standard colors of hospital grade laminate to choose from
- Surface mounted medical gas outlets allow ease of access for annual maintenance
- Individual gas outlet connection
- Individual electrical wiring connection
- Upgradable to LED lights with a 10 year warranty
- Seamless overlapping edges







Sapphire Series LT Horizontal Bed Head Trunking Unit with Lights - Double Tier



Materials and Construction

Enclosure shall be constructed of extruded, anodized aluminum alloy sections to provide a modular surface mounted unit.

The Sapphire Series LT system can be manufactured in lengths that range from 1,220 mm to 2,440 mm.

Fascia panels, top and bottom cover panels shall be removable to provide access for easy installation and maintenance of the services.

Laminated Fascia

Aluminum strips with High pressure laminate (HPL) with three (3) colors to choose from.

Covers and End Caps

Top and bottom cover panels are made of power coated extruded aluminum. End caps are made of injection molded ABS Fire Retardant plastic.

Medical Gas Outlets

Amico Corporation manufactures several compatible connection types for Medical Gas and Vacuum Outlets.

Electrical Wiring

Wire for standard and critical branch power circuits shall be #10 or #12 (as specified) type THHN stranded copper wire, 600 volt, with heat resistant thermoplastic insulation for hot (black) and neutral (white). Grounds shall be #10 type R THHN stranded copper wire (green). All ground conductors shall be factory installed in conduit.

Grounding and Bonding

Each power receptacle shall have a ground conductor connected to a grounding screw. A grounding bus will be installed in each device location.

Electrical Receptacles

Shall be Hospital Grade 15 or 20 amp, 120 or 277 volt, UL listed and marked Hospital Grade. Quantity and type as shown on drawings. Amico shall furnish and install receptacles with wiring required, as shown on submittal shop drawings.

Duplex Receptacles shall be NEMA style 5-15R or 5-20R, color lvory for use on normal power circuits, and color Red for use on critical branch power circuits.

Simplex Receptacles shall be NEMA style 5-15R or 5-20R, color lvory for use on normal power circuits, and color Red for use on critical branch power circuits.

Submittals and Verifications

Job specific shop drawings shall be produced for each project. As-Built drawings will be produced and provided at the time of shipment.


Amico Corporation will manufacture the equipment as per signed approval drawings and verification documents, which are provided in the job specific submittal package.

Sapphire Series LT Horizontal Bed Head Trunking Unit with Lights - Double Tier



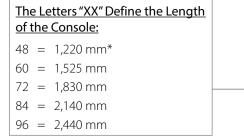


Back View



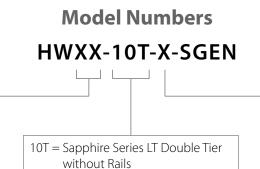
inch [mm]

- 1. High impact resistant end caps made from injection molded retardant ABS plastic
- 2. High powered factory installed lights located at the top and bottom of the unit (15 or 20 amp, 120 or 277 volt light bulbs)
- Accommodates almost any configuration of communication services, electrical devices and medical gas outlets
- 4. Removable laminate panels for access to electrical services
- 5. Surface mounted medical gas outlets allow ease of access for annual maintenance
- 6. G90 Galvanized Steel (Ga #16) backing plate
- 7. Individual electrical wiring connection
- 8. Individual gas outlet connection



*1,220 mm consoles can only house one (1) light, either on the top of the unit or the bottom.

Distributed By:



The Letter "X" Represents the Number of Lights:

- L = 2 Lights (top and bottom)
 - = 1 Light (top or bottom)
- D = LED Lights (top and bottom)
- E = LED Light (top or bottom)
- 0 = No Lights

S